Medical Imaging in Canada 2019-2020

Summary of Saskatchewan

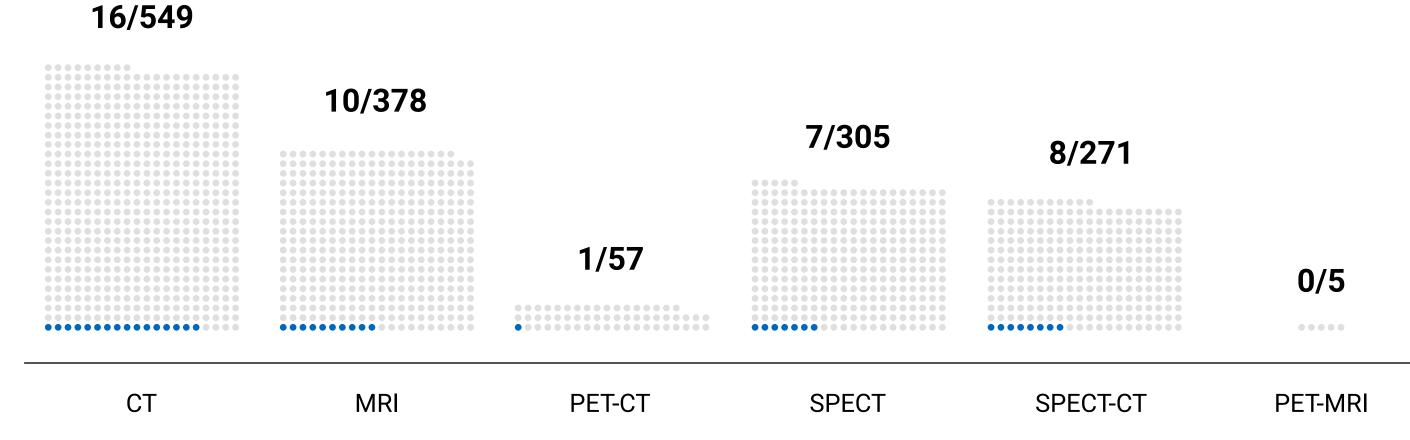
CADTH's Canadian Medical Imaging Inventory (CMII) collects data on medical imaging equipment across Canada. The national results are published in a comprehensive report, and this provincial summary consolidates the Saskatchewan data from that report. If you are a CADTH customer and require additional information on the technical characteristics of imaging equipment, please send a request to **cmii@cadth.ca**.

sites that offer advanced medical imaging services. Saskatchewan has 16 CT units, including one 512-slice CT unit at the Regina General Hospital. At least 10 sites across the province provide weekend access to CT, with 6 sites providing 24 hour a day access. The number of MRI units has doubled in Saskatchewan from 5 units in 2010 to 10 units in 2020. Saskatchewan has 1 open-bore MRI unit located at Open Skies MRI (a private facility). At least 5 MRI units are in operation on the weekend, with 1 site in operation 24 hours a day. Saskatchewan has 1 PET-CT unit located at the Royal University Hospital in Saskatoon. There are 7 SPECT units and 8 SPECT-CT units in service throughout the province. At least 2 facilities operate SPECT-CT units on the weekend, and 2 sites operate 24 hours a day. Saskatchewan has one of the highest rates of clinical decision support tool use for MRI exams. The most common exam-ordering practice is via fax and paper form, followed by centralized booking, telephone, and automated entry form.

In Saskatchewan, there are approximately 3 rural and remote sites and 10 urbans

Number of imaging units out of national total 2019-2020

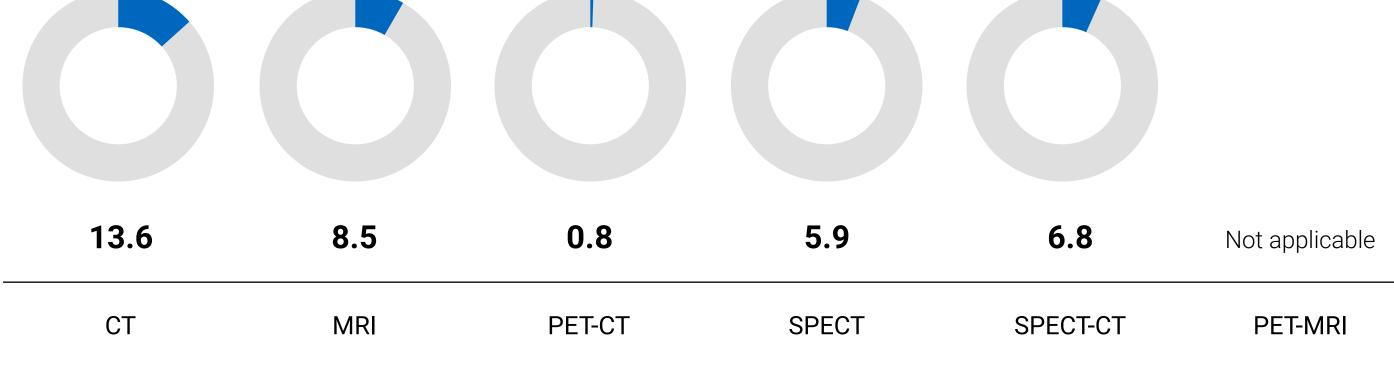
Machines in Total



Mobile Equipment

	0/8	0/7	0/1	0/10	0/16
Not applicable	•••••	••••	•	•••••	
PET-MRI	SPECT-CT	SPECT	PET-CT	MRI	СТ

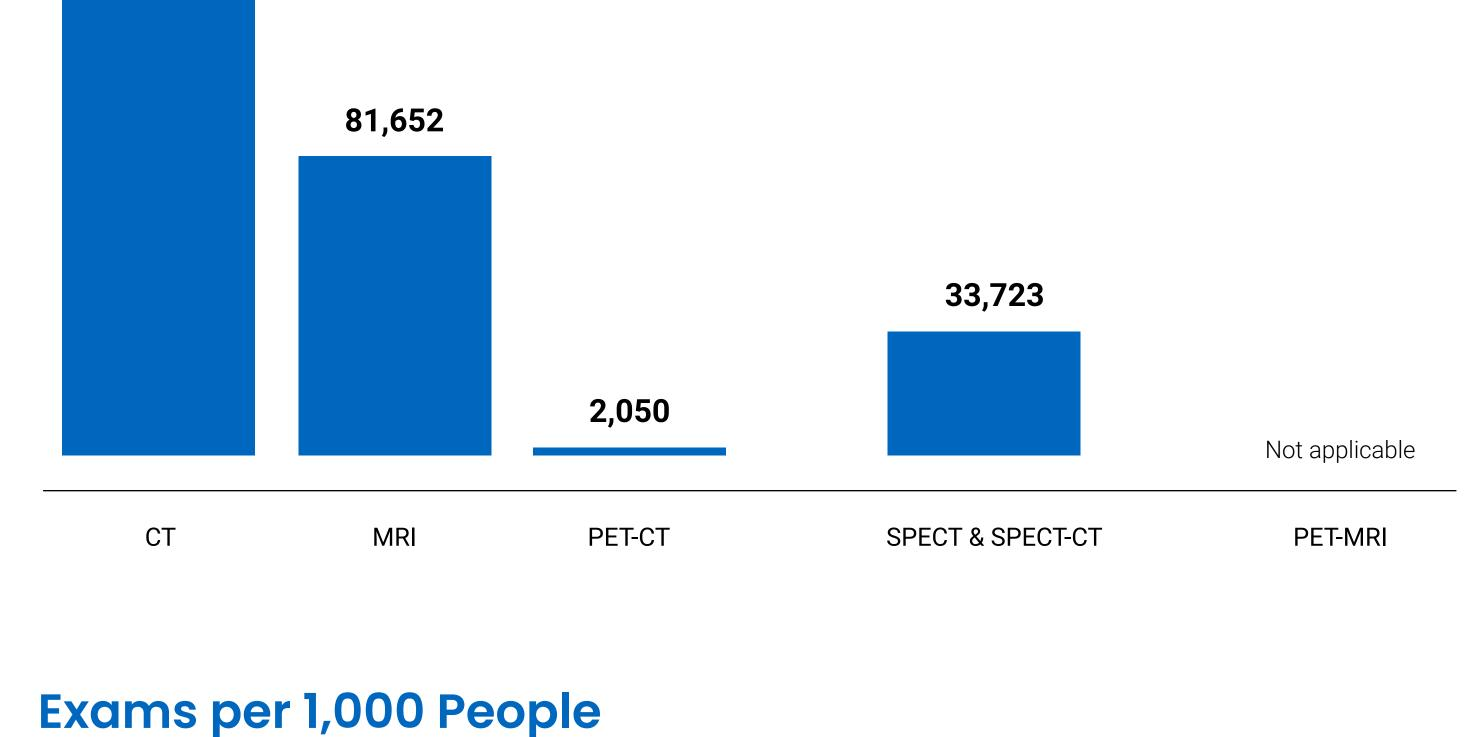
Units per Million Population Out of Canadian Total



Exams per Year

124,918

Number of exams for each modality in Saskatchewan



CT **MRI** PET-CT

69.3

106

CT

CT

Hours of Operation Average hours of operation per week

28.6

SPECT & SPECT-CT

Not applicable

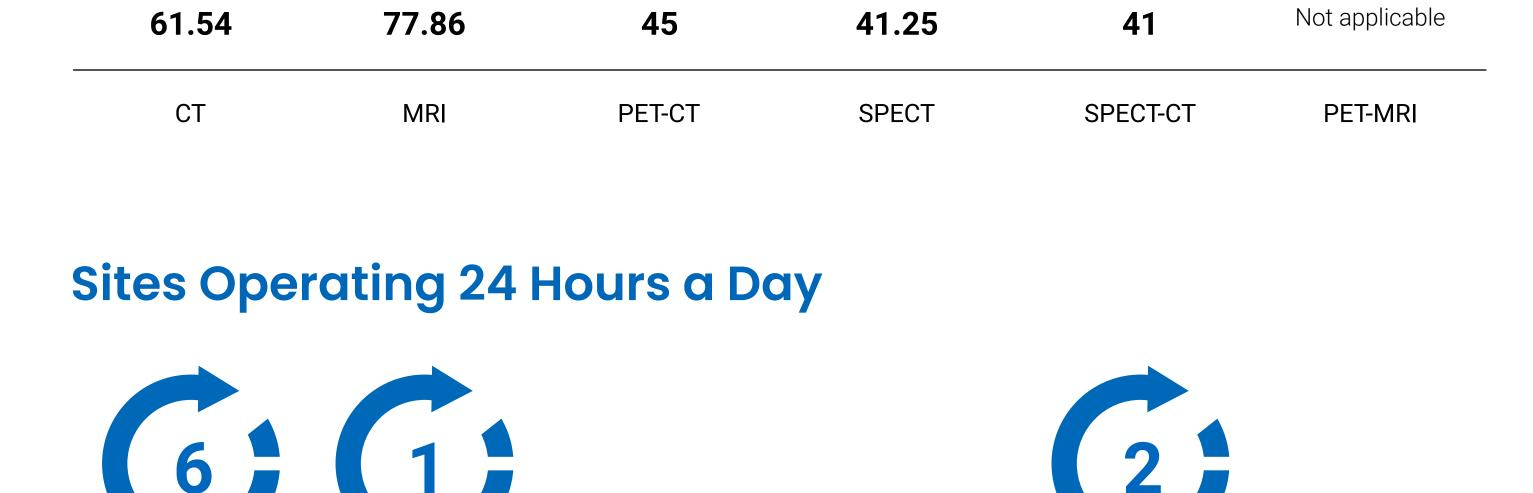
PET-MRI

Not applicable

PET-MRI

PET-MRI

1.7



Not reported

SPECT

SPECT

SPECT-CT

SPECT-CT

Not reported

PET-CT

PET-CT

MRI



Average Age of Units Across Canada (Years)

MRI

Average 8.1	8.6	8.2	13.2	6.6	5
Oldest 23	20	17	33	17	7
Newest	0	0	0	0	2

 CT MRI PET-CT **SPECT SPECT-CT** PET-MRI **Data Limitations**

was assumed to be no. Technical information, including the age of machines, was incomplete for some sites. If the age of equipment was not available, it was excluded from the calculation of averages. By preference, examination data supplied by the validators were reported.

Not all sites reported examination data.

Data were imputed for a limited number of missing values if no response

equipment or weekend and 24-hour availability were left blank, the answer

was obtained. In particular, if the questions regarding the mobility of imaging

Additional details on the methodology used for the collection of this data are

available in the 2019-2020 Canadian Medical Imaging Inventory report.



Disclaimer

May 2022



CADTH is an independent, not-for-profit organization responsible for providing Canada's health care decision-makers with objective evidence to help make informed decisions about the optimal use of drugs and medical devices in our health care system.

CADTH receives funding from Canada's federal, provincial, and territorial governments, with the exception of Quebec. This material is made available for informational purposes only and no representations or warranties are made with respect to its fitness for

any particular purpose; this document should not be used as a substitute for professional medical advice or for the application of professional judgment in any decision-making process. Users may use this document at their own risk. The Canadian Agency for Drugs and Technologies in Health (CADTH) does not guarantee the accuracy, completeness, or currency of the contents of this document. CADTH is not responsible for any errors or omissions, or injury, loss, or damage arising from or relating to the use of this document and is not responsible for any third-party materials contained or referred to herein. Subject to the aforementioned limitations, the views expressed herein do not necessarily reflect the views of Health Canada, Canada's provincial or territorial governments, other CADTH funders, or any third-party supplier of information. This document is subject to copyright and other intellectual property rights and may only be used for non-commercial, personal use or private research and study.